

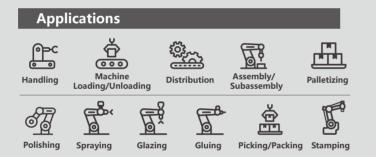
## SF MIMETIC Series | Medium Payload Robot Model: SF80-C2600

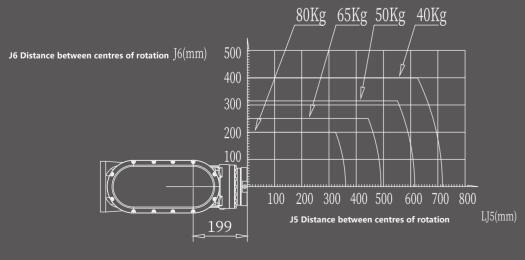
The SF MIMETIC is a medium payload industrial robot with a superior working range, advanced servo control technology, and an extremely rigid arm, significantly reducing cycle times and ensuring high productivity.

SF MIMETIC is a complete solution for medium payload class industrial robots to secure your future planning and production investment. From 20 kg up to 120 kg of fine load breakdown.

It is the perfect solution to ensure accuracy and production quality. Whether handling, machine loading/unloading, painting, stamping, palletizing, grinding, picking/packing, or assembly/distribution. In addition, you will have the freedom to choose the robot corresponding to your actual needs for greater efficiency and economic benefits.

All SF MIMETIC series are equipped with LIKEPRECISION technology, the ultra-precise RV Precision Gearbox, which enables the robot to take full advantage of its advantages even at high operating speeds.





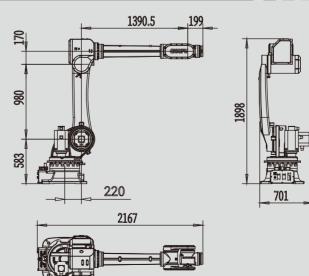
SF80-C2600 Wrist load torque chart

Note: The centre of gravity point of the load should be within the wrist torque diagram when in use

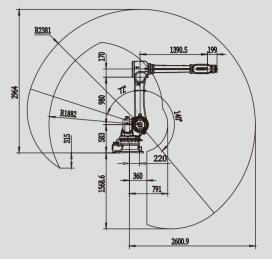
## SF80-C2600 Data Overview

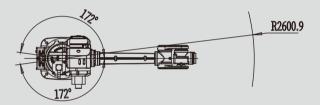
Model		SF80-C2600
Structure		Vertically Articulated
Number of Axis		6
Radius		2600mm
Payload		80kg
Repeatability		±0.08mm
Drive Mode		AC Servo Motor
Maximum Speed	J1 J2 J3 J4 J5 J6	160° /s 110° /s 120° /s 162° /s 180° /s 300° /s
Range of Motion	J1 J2 J3 J4 J5 J6	±172° +72°/-140° +160°/-78° ±360° +120°/-120° ±360°
Allowable Moment	J4 J5 J6	360N.M 360N.M 186N.M
Allowable Inertia	J4 J5 J6	52kg.m2 52kg.m2 26kg.m2
Protection Rating		IP 65
	Temp.	0-45°C
Operating	Humidity	Below 95%RH
Conditions	Vibration	Below 4.9m/s2
	Other	Eliminate Signal Noise
Base Size		578*573mm
Height		1898mm
Weight		726KG
Mounting Positions		Any angle
Power Consumption		5.5kVA



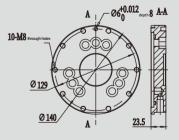


## SF80-C2600 Range of Motion









## B-Way Fiagram (Base Mounting Dimensions)

